

# Farnham Elementary School Local Control & Accountability Plan

Amy O'Hehir Cambrian School Board Presentation December 15, 2022











## Farnham Academic Achievement 2022-2023

### **Assessments**

- California State Assessments (Spring 2023)
  - Smarter Balanced Assessment
    - English Language Arts
    - Math
  - California Science Test (5th Grade)
- Cambrian Local Assessments/Screeners
  - FastBridge
    - Reading
    - Math
    - Social Emotional Learning



### Farnham SBA Historical Trends

SBA ELA Change Over Time Percent Met or Exceeded Standard Grades 3-5					
2017	2018	2019	2022		
62%	64%	60%	67%		



SBA Math Change Over Time Percent Met or Exceeded Standard Grades 3-5					
2017	2018	2019	2022		
54%	65%	59%	60%		



### **Highlights**

- Grade Level Professional Learning Communities (PLCs) - Six times/year
  - Principal, Teacher Leaders, TOSA collaboration

  - Focus on **collective efficacy**Data driven decisions for intentional interventions and instruction
- **Ed Services** 
  - **TOSA support** 
    - Instructional practices
    - Ongoing support of Intervention Support Specialists (ISS Team)
    - PLC design, planning, and implementation

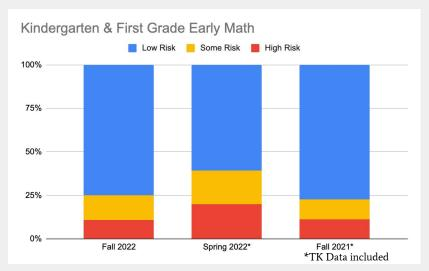




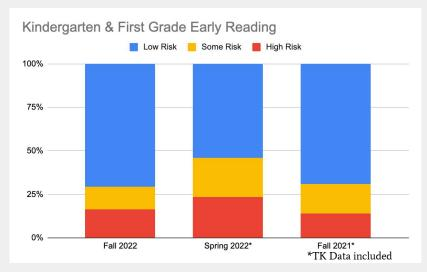




## Kindergarten & First Grade FastBridge Data

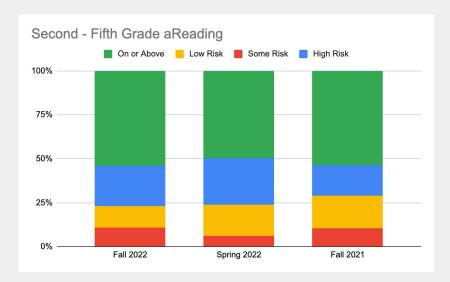


- Phonics
- Phonemic Awareness
- Fluency
- Comprehension
- Vocabulary

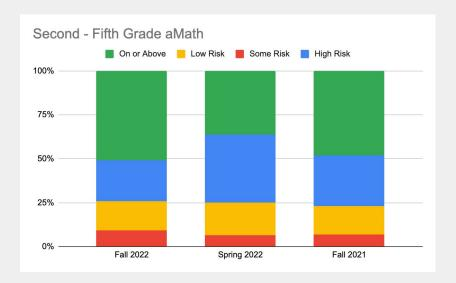


- Number Identification
- 1:1 Correspondence
- Counting
- Cardinality
- Basic +/-

### **Second - Fifth Grade FastBridge Data**



- Phonics
- Phonemic Awareness
- Fluency



• Grade Level Standards

### **Continued Actions**

- GLAD Refresh sessions
- Professional Learning Communities (PLCs)
- Differentiated High Quality First Instruction for all Students
- ELA & Math Interventions designed with intention
- ELD Instruction for our Newcomer students
- Release time for teachers to observe other teachers











# LCAP Goal 3: Positive School Environment, Climate, & Culture









### Farnham Environment, Climate & Culture 2022-2023

### **Assessments**

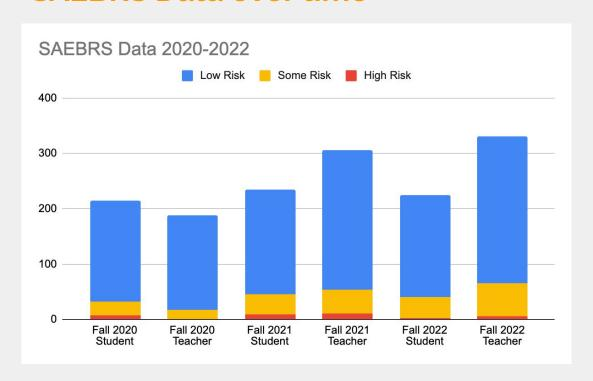
- CSD Local Assessments
  - FastBridge
    - SAEBRS (TK- 5th Grade Teacher Evaluation)
      - Social, Academic, & Emotional Behavior Risk Screener
    - mySAEBRS (2nd-5th Grade Self Evaluation)
- SWIS Data System
  - Behavior Referrals
- Ongoing Kelvin Check-insSchool Climate Surveys





## Farnham Environment, Climate & Culture 2022-2023

#### **SAEBRS** Data over time







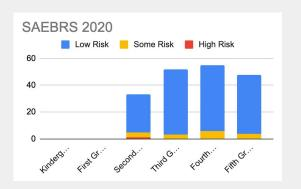




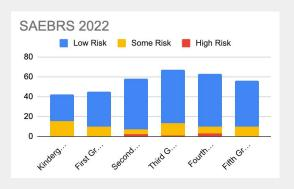




### **Farnham Elementary SAEBRS Data**

















### **LCAP Goal 3: Positive Environment, Climate & Culture**

#### **Highlights - Continued Actions**

- Second Step Digital Lessons School-Wide
- Zones of Regulation
- Counseling
  - 100% of our high risk students are receiving services
  - Groups and Individual counseling being provided
- Positive Behavior Intervention Support
  - Farnham ABCs
  - Friday Morning Assemblies
  - Daily Morning Announcements
  - Campus wide expectations being revisited with staff input and retaught to students
  - School wide incentive Falcon Feathers
- Lunchtime supervision ratios maintained
- Valley Sports continues to provide daily lunchtime activities
- Track Pack
- Student Leadership Opportunities
- Volunteers in every classroom School Community Events & Field Trips

















### LCAP Goal 3: Positive School Environment, Climate & Culture

Kelvin Pulse - Fall 2022				
Farnham wants me to do well.				
Farnham teachers treat me with respect.				
Farnham has clear rules for behavior.	91%			
I get along with other students.	90%			
There is an adult at Farnham who will help me when I need it.				
I feel safe at Farnham.				
I like school.	86%			
Students treat each other well.				
Good behavior is noticed at Farnham.				









## **Questions?**













Thank you!